

DESCRIPTION

CAT5E RJ45 female to RJ45 female Shielded In-line Coupler

FEATURES

- Shielded RJ45 female to RJ45 female Inline Coupler is used to connect two network patch cables to make a longer cable.
- Protects signal from excess EMI



SHIELDED INLINE COUPLER Category 5E

SKU: 040-362/C5/S

Material:

RJ45 Jack

Housing ABS, UL 94V-0 Contact Bracket PC, UL 94V-2

RJ45Jack Contact

Material Finish

PCB

PC, UL 94V-2

Phosphor Bronze, Nickel Plated 50micro inch Gold plated on Plug contact area FR4, UL 94V-0

Performance:

Insertion Force Retention Strength Operating Temp

Life (mating cycles)

Transmission Performace

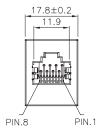
30N max (IEC 60603-7-4) 7.7kg between Jack and Plug -10°C - 60°C (ISO/IEC 11801, ANSI/TIA/EIA 568B.2)

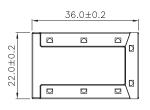
750 cycles min (ISO/IEC 11801,

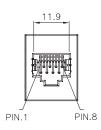
IEC 60603-7-5)

ANSI/TIA/EIA 568B.2 Standard















VERTICAL CABLE

951.696.7772 California 800.749.2447 Florida 845.391.8318 New York